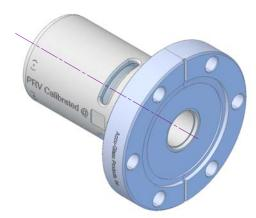
Notes

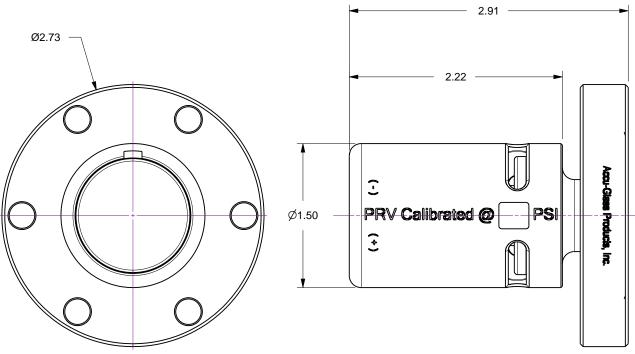
Rev Description Date Initial Release

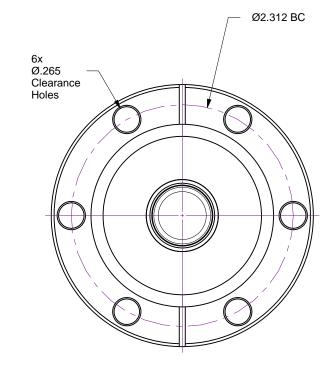
- Factory calibrated for 2 PSI (lower pressure calibration available on request)
  Leak tested to 5x10E-10 Standard cc/sec of He

Flow Rate (SCFM)	* PRV Inlet Pressure (PSIG)	
6.21	2.32	
9.37	2.61	
15.83	3.53	
20.63	4.18	
25.95	5.11	
31.40	6.14	

<sup>\*</sup>Inlet pressure calculated at Albuquerque, NM altitude (12.1 psia)







Accu-Glass Products Inc. 25047 Anza Drive Valencia, CA 91355 T 818-365-4215 F 818-365-7074 www.accuglassproducts.com

## **UNCONTROLLED WEB DRAWING**

Proprietary and Confidential The information contained in this drawing is the sole property of Accu-Glass, Products Inc. Any reproduction, in part or as whole, without the written permission of Accu-Glass Products, Inc., is strictly prohibited.

Material	Title	
See Individual	Components	
Tolera		
unless otherw	Draw	
.X $\pm$ . 030		
$.XX \pm .010$	Angles $\pm$ 0.5 $^{\circ}$	

.XXX  $\pm$  .005

Finish 63Ra

	Valve, 2	PSI Pressure Relief 2.75	CF
hv	Ligeti		Rev

Drawn by Date	Ligeti 5/4/2016	No.	113150		Rev.
Annroved				She	et